

Hallmark Doors & Panels Itd



UPVC PANEL BROCHURE




Create your dream door

SIGNATURE COLLECTION

L

1

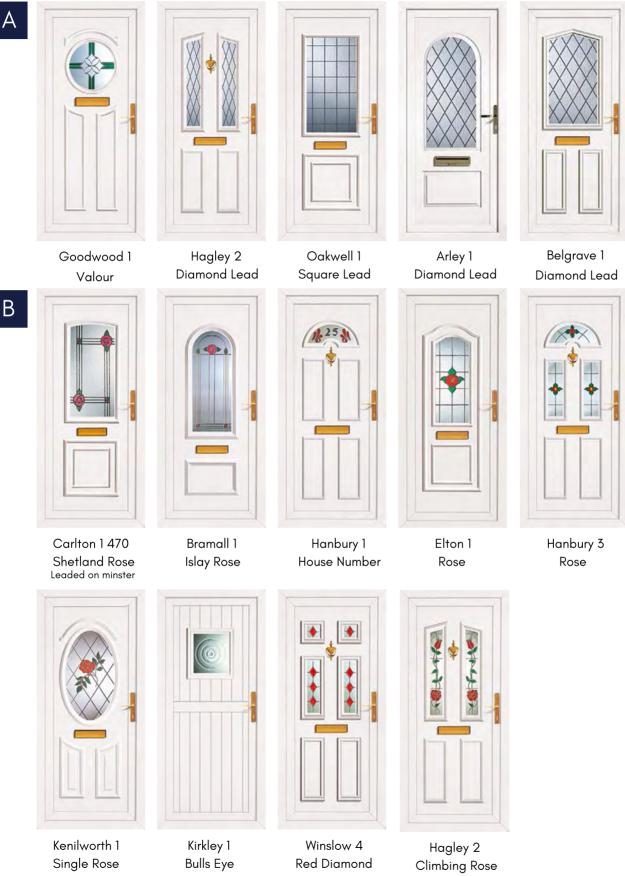


Images are shown for demonstration purposes only, you may need to specify a backing glass as per each design. Letterplates incur a surcharge. Backing glass options available on pg 8.

1

TRADITIONAL COLLECTION

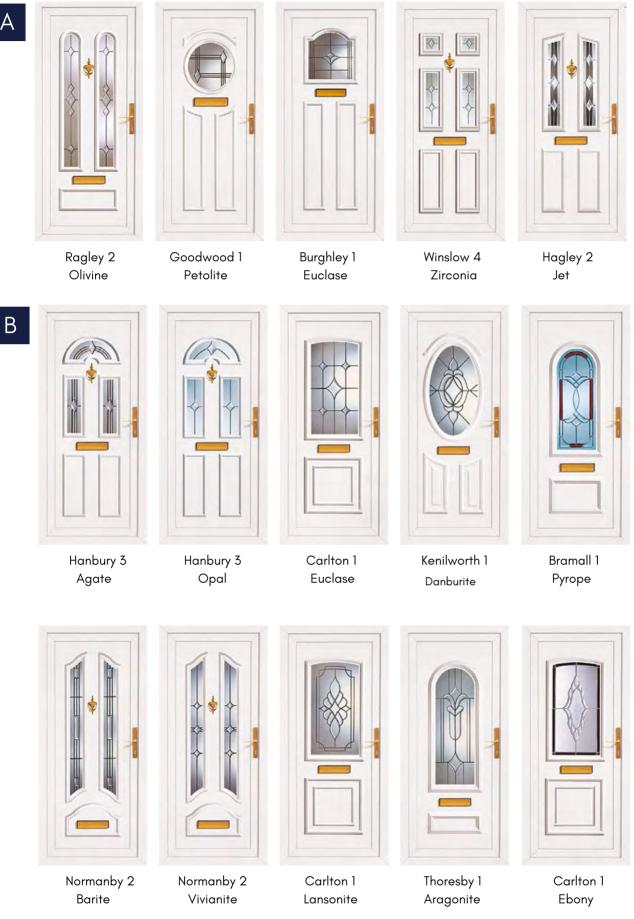
The Traditional Collection of door panels features a range of vibrant, handmade lead and film designs with many incorporating glass bevel elements to further enhance the aesthetic quality of the door.



CRYSTAL **BEVEL**

L

The Crystal Bevel Collection is our range of panels incorporating a selection of crystal effect bevels. Each bevel throws a prism of light when they catch the sun, making them great for bright, sunlit entrance halls.



Images are shown for demonstration purposes only, you may need to specify a backing glass as per each design. Letterplates incur a surcharge. Backing glass options available on pg 8.

OPAQUE FUSION TILE

L

The Fusion Opaque range is a linear collection of door panels featuring sleek, modern sandblasted glass designs, complimented and subtly accented with a range of fusion glass tile designs.



Hanbury 1 Mediterranean



Avignon 2 Metz Black





Carlton 1 Mediterranean



Cheverny 1 Tanzlina



Kenilworth 1 Mediterranean



Bramall 1 Palermo



Hanbury 3 Roma



Oakwell 1 Kupang



* * *

Monti 1

Fusion Blue 29

Astana



Images are shown for demonstration purposes only, you may need to specify a backing glass as per each design. Letterplates incur a surcharge. Backing glass options available on pg 8.

Hagley 2

Sophia

COLOURED TILES & CADRAM

A fine line collection of panels glazed with long lasting Cadram detailing, beautifully framing a range of coloured resin bevels.



Marmion Red



Whitley 1 Marmion Green



Carlton 1 Marmion Black



Kenilworth 1 Morel Black



Carlton 1 Morel Green

Hagley 2

Marmion Blue



Ragley 2 Marmion Black



Outstanding quality. The triple glazed collection give you not only added security and peace of mind but also increased efficiency and energy savings.



5

Images are shown for demonstration purposes only, you may need to specify a backing glass as per each design. Letterplates incur a surcharge. Backing glass options available on pg 8.

CLASSIC OPAQUE



INVERTED


The Inverted Collection is a range of UPVC door panels that use an inverted vacuum mould during manufacture. The profile contours are inverted into the panel **COLLECTION** face, rather than standing proud, offering a distinctive, recessed panel contour



Images are shown for demonstration purposes only, you may need to specify a backing glass as per each design. Letterplates incur a surcharge. Backing glass options available on pg 8.

DESIGNER COLLECTION

The Designer Collection is a desirable range of modern living PVCu panel designs incorporating stainless steel glazing trims complimented with clean, architectural sandblasted glass.



FLAT PANELS



WHITE, MAHOGANY, ROSEWOOD, SHERWOOD OAK*** ANTRHACITE GREY, BLACK BROWN, BLUE, CHARTWELL GREEN, CREAM, GREEN, IRISH OAK, LIGHT GREY, RED & SMOOTH BEIGE

Non-reinforced, 4mm, 9mm, 12mm & solid. Exceptions may apply, please consult the price lists for available options. 3000x1500 Flat panels only available in qty of 25+, any quantities less than this would need to be cut to size

COLOUR OPTIONS




BACKING GLASS

Backing Glass Five levels of privacy on our Pilkington Textured Glass are available, graded from 1 (least obscure) to 5 (most obscure)	Arctic TM Level 4		Chantilly TM Level 2	Charcoal TM Level 4	Contora TM Level 4
Cotswold TM Level 5	Digital™ Level 3	Everglade [™] Level 5	Flemish [™] Level 2	Florielle TM Level 4	Mayflower [™] Level 4
Minster [™] Level 2	Oak TM Level 4	Pereline TM Level 5	Stippolyte [™]	Sycamore [™] Level 2	Taffeta TM Level 3
ACCESS	SORIES	Gold 🔵 🤇	Chrome 🔵 Ble	ack White	
Standard Premium					1234

SECURITY

Т



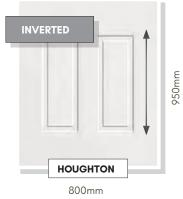
Panels can be manufactured with 4mm, 9mm or Solid MDF cores for added security. Surcharges apply. Please ask for full details.

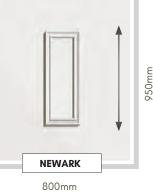
DISCLAIMER

© Hallmark Panels Limited 2020 – Due to the limitations in photographic and printing processes, actual door and glass colours may vary from those illustrated in this brochure and should be used for guidance purposes only. Letterplate positioning is illustrated for guidance only. The actual fitted position is subject to door design, width and height restrictions and constraints. Hallmark Panels reserves the right to change product specification without prior notice.

CONSERVATORY QUARTER & SIDE PANELS

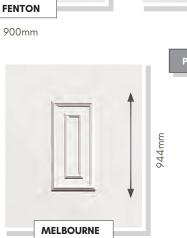
Designed to compliment our range of door panels, we also produce an extensive range of half, quarter and conservatory sheet panels.





FARNBOROUGH

800mm



800mm

690mm

White Only

PACK OF 3



White Only


CHARTWELL 900mm 690mm

950mm

PACK OF 3

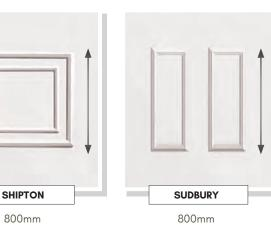


950mm





LEITH 950mm





Directional arrows indicate grain direction on Woodgrain and Cool Colour Panels (Walcot panels are also available as an increased euro size option)



World Group Kingdom House | Brunel Way | Carlisle

01228 599777 or 01387 249777 hello@world-group.co.uk

Bespoke to you